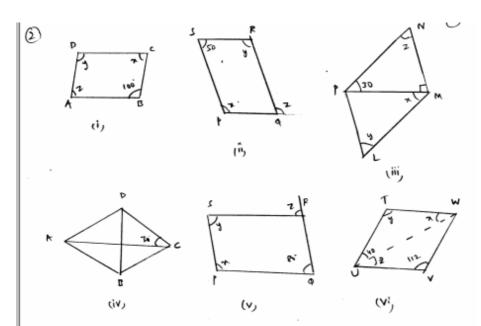
understanding shapes-III special types of quadrilaterals Ex-17.1

(1)



Main properties used there are :-

- (1) sum of opposite angles is double of original one. That is, opposite angles are equal.
- (2) Sum of two adjacent angle is 180:

Opposite angles are equal

$$\angle DAB = \angle DCB$$
 $\Rightarrow \forall z = 7$
 $\Rightarrow \exists z = 80^{\circ}$

Sum of adjacent angles = 180°

 $50 + y = 180^{\circ}$ ($\angle PSR + \angle SRQ = 180^{\circ}$)

 $\Rightarrow \forall z = 130^{\circ}$

Opposite angles are equal

 $\Rightarrow \angle SRQ = \angle SPQ$
 $\Rightarrow \forall z = 130^{\circ}$
 $\Rightarrow \forall z = 130^{\circ}$

opposite angles are equal => < PSR = < ROP . 50 = 180-2 [since 2 is an exterior angle) Z=130

In parallelogram PLMN ciii) apposite angles are equal; z=y - 0 x=30 [because, they are alternative angles] LLMN= 3+400 (Rom figure)

(q)

Sum of adjacent angles = 18%

TTWN + CWN b = 180.

Z= 180-120

2=60

19=6: - Fm (1)

X=90 [lines joining the angle are (iv)perpendicular can other]

In Ne OPC,

x+y+30 = 180 (sum of angles)

> 90+4+30°=180°

=> [y=120]

∠ ADC = 2y (... ∠ ADO = ∠ ADC = 4)

& CARC = 27 (" LARO = LOBC = 2)

are equal Here, opposite angles

⇒ 2y=27

>> y= =

=> | 2= 120

(V) In parallelogram PRRS

opposit angles are equel

Sum of adjacent angles is 180°

Sum of adjacent angles is 180°

(Vi) In parallelogram TUWV.

opposite angles are equal

ZUVW = ZWTU

The Diagonal bisect the angle at a point

 \Rightarrow $\angle TUV = \angle TUW + \angle WUV$ $\angle TUV = 80'$.

E LIMV = LIMU+ LWUV

opposite angles are equal

=> LTWV = LTOV

=> 22 = 80°

=> [x = 40]

3

- (1) Here, the opposite angles LPHE and LPLE are not equal. This violates the rule of partil elogram. Therefore, the given figure cannot be parallelogram.
- (ii), Here, the Opposite sides RIE and are equal, and the other pair of opposite sides GR and NI are equal. The law of equal opposite sides supports parallelogram. This opposite sides supports parallelogram.

(f)Herre 5 \$6 & dilly 447 . implies the diagonals aren't biserting

at the point of intersection of diagonals => They cannot form perulelog bem

In given parallelogram EPHO, 4 Sum of adjacent angles = 180' LEHO + 2 HOP = 180' CEHP + LAHO + LHOP=180' 40+2+180-70= 180 (because exterior angle is => [2=31]

yeys, because, they are alternative

Sum of adjoint angles = 120° ZHEP+ ZOHE = 180' x+ 40+2= 180

X= 110.

(i) equal

=) 26 = 3y-1

2641 = 3y

A = 33

409

q 3x=18

X= 18

=> (x=6

(ii) In parallelogram

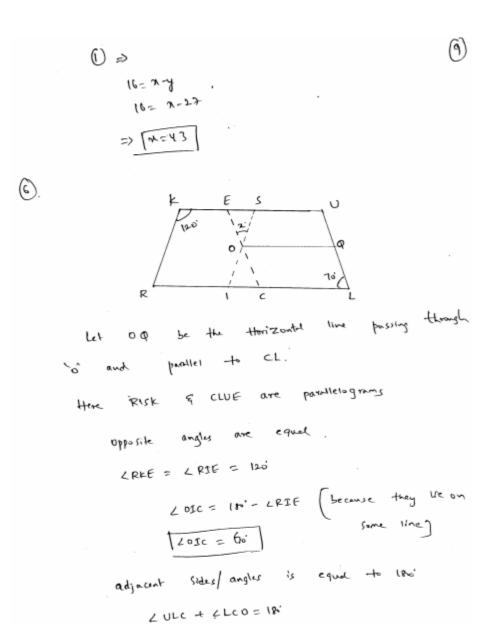
We know diagnose break at the point

of intersection of diagonals

=> 20=4-7 & 16=x-y -- ()

y= 20+7

€ 1/4=27



To + LLLOS LAN

LLC0= 110'

LOCI = 70

In se oct

∠010 + ∠100+ ∠001 = 180°

60+ 30+ (601= 180

=> [cco1 = 20,]

LESO = LCOI (Verticulty opposite angles

=> [x=50]

1.L ... Consider

1

barallelogram ABCD,

, . . .

opposite angles are

=> CA = CC

=> (34-5)= (50-4)

=> 4x=5-

(x = 13,

ZA= 7(13)-2) = 34 = 20

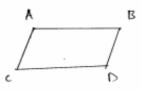
Therefore, the angles are 33, 149; 33,143.

8

let us consider

a parallelogam

ABG



Giran.

Sum of adjacent sides = 100°

Opposite angles are equal

LK= LD= 72'

LA= LB= 180-72= 108

Therefore the angles are 72', 108; 72', 108'

(9)

Let the parallelogram be ABCD

E given $\angle A = 70^\circ$ Sum of adjacent angles = 180°

A

LA+ LD= 100'

70+ 60= 180

epposite angles are equal

1 K= CC = 70°

Therefore angles are To, 110, To, 110

Let us consider a parollelagram Asico

airen

LA: LB= 1:2

LA= 2 & LB= 2x



Sum of adjacent angles = 180°

LA+ CB=180

X-124= 180

(x= 60.

=> LA = 60 , LB = 120

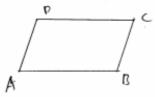
apposite angles are equal

∠A = ∠C = 60°

LB = CD=120

angles are 60', 120', 60', 120'

(n) paralelogom APLD



adjucent angles = 180°

40, 4 5B=160.

[LB= 110']

Opposite angles are equal

ZA = CC = 70

€ KB= KD= 110.

Therefore angles are 70,110, 70,116

(3) Given parallelogerm is 126 ABCD

Civen

LD+LB= 130

LD = LB (opposite angles)

=> 210 = 130

=> (TD= TB= PT.)

Sum of adjoint angles = 180°

LA+ LO= 180

CA = 180-65

TY = 112.

opposite angles are equal => [< A = < c = , 115]

(14)

Civen quadrilateral is Asso

Given, all angles are equal,

let LA=LB= LC=LD=x Csays

X+ x+x+x= 360'

(: Sum of angles in quadrilateral is

=> \[\sqrt{x} = do. \]
=> \[\sqrt{x} = \frac{d}{300} \]
=> \[\tau x = 200. \]

Yes, this quedilitered on be parallelogram, because, apposte angles are equal and sur of adjust sides is equal to 180°.

The special type of parallelogram here is Restangle, because on it's angles are equal to 90.

(13) ABCD alven parallelogram Given AB= 4cm Bc = 3cm We know, (opposite sides) AB = De = 4cm BC = AD = 3cm (opposite sides) Perimeta = AB+ BC+ CD+ DA = 443+443 (li) AD CO Given partietymm is side be AD = BC = X gruter (ength = (2425)cm => AB=CD= (4+25) cm

ABA BLA CDADA

= 42+50

nt nt25+ nt nt25

perimeter

= (1.5) show side length

= (1.5)(48)

length of longer side = 7.2 cm

- 4,8+ 3,2+4,8+ 3.2

perimeter = AB+BC+CO+DA

p= 26 cm

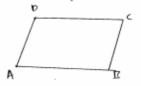
AB = cD = 7.2 cm [opposite sides



Given parallelogram is ABCD,

Given LA=(3a-y)

< TB= (3x+1).



Sum of adjacent angles = 180°

LA+ LB= (80°

3x-4 + 3x-(10= 180

(x = 180-6

=) LA = 3(21)-4 & CB = 3(29)+10

=> [ZA = 83] & [ZB = 117.

opposite angles are equal.

∠4= √c = 63, € √B < √0 = 113.

(19)

(18)

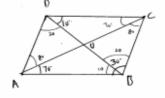
Civen parallelogram is ABCD,

Diagonals bisect of 'O',

Given LABC = 30

LBDC= 10

1 CAB = 70'



Sum of adjacent angles = 180°

7 CBA + CBAD= 180'

LCBA+ LBAC + LCAD = (80'

30+ 70+ 2CAD = 180'

Given

2800 = 10

LBDC = LDBA = 10 (alternative angles)

LDBA+ L CBD = LCBA = (from figure)

10+ C(B) = B0'

LCB0 = 20'

LCBD= LBDA=28 (alternative angles)

LAEB = LCAD = 80' (alternative anglas)

LOCA = L CAB = 70 (alternutive angles)

From Ne OBC.

∠0BC + ∠BOC + ∠BCO = 180

20 + 2BOC + 80= 180'

=> [LBOC = 80'

ZBOC = ZBOC = ZDOA = 80 [Opposite angles]

TEBEH CBEEH CEEB= 180.

20)

ZEBC + 40+90 = 180

LEBC = 50

LABC = LADC in parallelogram ABCD,

=> [ZADI = 50] Opposite angles are

In parallelogram ABCD,

Sum of adjacent angles = 18"

LADC + LDCB= 180"

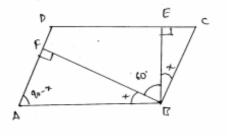
LADC + LDCF+ LFCF+ LECB= 180"

50 + LDCF+ LFCF+ LECG= 180"

S0 + 40+ LFCF+ LECG= 180"

(21)

let the parallelogram be ABDC as shown



Let
$$\angle BEC = x$$
.

from $B^{\dagger}C = BEC$
 $\angle BEC + \angle ECB + \angle CBE = 180$
 $AD + \angle ECB + x = 180$
 $AD + \angle ECB + x = 180$

In parallelogram ABCO,

LDCB = L DAB (opposite angles)

=> CPCB = LPAB = (60-X)

In Die AFB,

LAFB + LFBA+ CBAF= 180'

90 + LFBA+ 90-2'=180'

In parallelogram ABCD,

Sum of adjacent angles = 180°

LDAG + LABC = 180.

LOAG+ LABF+ LEBE+ LEBC = 180

90-21+21+60+2= 180

Now

- 40-30

ZABC = LAGE+ LFBE+ LEBC
= 60+2x
= 60+2(30)

2) Given Figure

ABCD and AFFG = Parallelograms

Given LC = 55

from parallelogram ABCD

LC=LA (opposite angles)

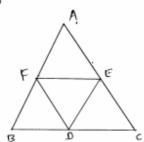
=> [24 = 55]

From parallelogram AFFG

LA = cf (opposite angles)

=> [LF= 55"

23) Civen Figure



BDEF and COFF are paradelograms

In BOEF

In DOFE

() G (2) => (BO= PC)

(24) Given condition

In BDEF, DE= BF (opposite sides) - 0

In DEFE, OF= to Copposite sides - 1

0, 0, 0 > BF= EC - 9

In EDAF, ED = AF - (opposite side) - 6

AF+FC = AF+ FB

. The given ble is isocaless ble

3

(i) OB= OD

because diagonals of parallelogram

(ii)
$$\angle OBY = \angle ODX$$

They are alternative angles

(tv) AB0Y ≈ AD0X .

becouse OB=00 OLBY = LOOX

8 LB04 = LD0X

13y angle- side angle Symmetry, we can some say that these Ness are smilar to each other

26)

- ci, LA= CC (True), opposite angles in parallelogr-
- rii, LEAB = 1 LA (True). Because AF is the angular bischer of LA
- (iii), LOCE = { LC (True) Become CE is the angular bisetor of LC
- (iV) LCEB = LFAB [FINE]

 Because,

 Je Know LA = CC

 But LA = 1 x4 (LFAB) and

=> CCEB = C FAB

(V) CE 11 AF (True).

because corresponding angles are

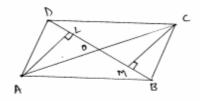
(A) Criver parallelogram is ABCD

Here

equal

LLOA &

Lcom are qual



LLOA = LCOM

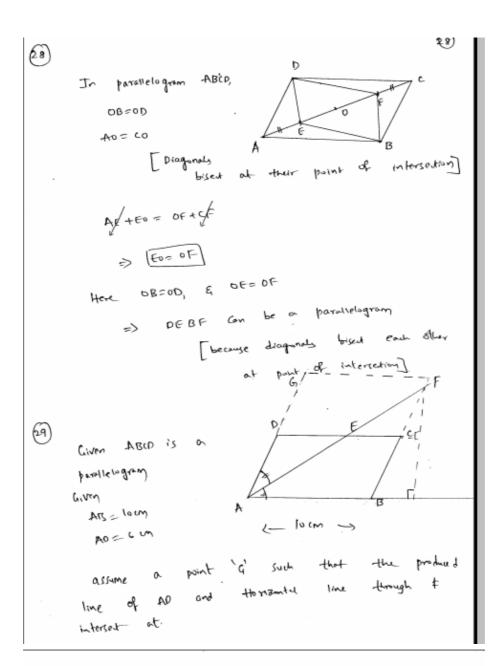
LALO = LCMO. (Right angles)

Aro = oc [becomes diagrands get biseded at

By Asa Symmetry,

V CWO S V VIO

=> AL = CM



Now, the parallelogram, ABFG,

The bisetor is interseting passing through

their vertex

Their sides one equal


AB = BF

AB = BC + CF

10 = 6 + CF

CF= 4 cm

Special types of quadrilaterals Ex 17.2



If the angles, are equal to 90°, Rhombus becomes Square

- Rhombus may become square but not always
- (1) all sides are equal

 (1), one angle is right angle

 (11), Equal

 (14), Bisest; right

 (14), Rhombus

- IP Diagonals of parallelogram are not perpen dicular, then it is not thombus: Because Diagonals in Yrombus always bisect each other at right angles
- No, the perpendicularity condition alone doesn't satisfy the rhombus, the sides of quadribteral equal to make thombus

(5)

Given ABCO is a shombus.

B C

we know

=) LBCD = LBCA+ CAO

LADB = LBDC [biseting angles]

=> adjacent angles sum = 180°

80'+ LBDC + CADB = 180.

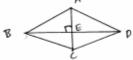
(c)

let ABCD be given shombus



Ac = 12cm

Bo = 16cm



$$AE = \frac{1}{2}Ac$$
 [Diagonals bisent each other] (4) $BE = \frac{1}{2}BD$

m3 = 08 (m) = 34 (=

we know Ne AEB is Right- angled Ne

$$\Rightarrow$$
 $AB^2 = BE^2 + AE^2$ (Hypotonus law)

$$AB = \int BE^2 + AE^2$$

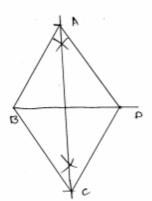
$$= \int 8^2 + 6^2$$

$$= \int 64 + 34$$

(3)

- Drow a Horizontal line

 BO = 6LM
- (2) Taking more than Half on the compass, draw ares from both points



- Draw a vertical line through the Intersection points of ares
- of make a point A on the vertical time at some from Horizontal line to the appear park
- (5) Mulce a point 'c' on the vertical like at 50m from thorizontal line to downward.
- (6) Foin ABCD,
- Thus sequired ABCD rhombus is formed.

® <01:-

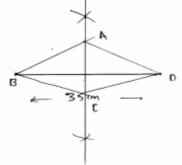
steps followed here:

- (1) Draw a line BD = 3.5 cm
- (2) Taking more than

 holf radius draw arcs

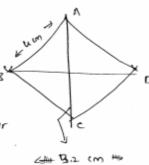
 on both sides on life line

 through point B and D

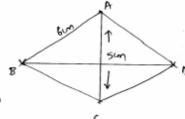


- @ Draw a vertical line otherough intersection points of
- Take angle = 20 and Draw a point of an line from B to upwards

- (5) Take angle = 20' and draw a point 'c' on one from
- 6 Join ABLD,
- (3) Thus, the required shombu is formed
- (P) Sal:-
- (1) Draw a vertical line AB = 32 cm.
- (1) Taking radius as 4cm, Draw, are from A and c on either side of the line

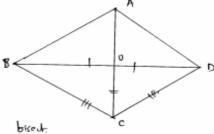


- (3) The Intersection points are B and D
- (4) Join ABCD
- B) The required Rhambus AGCO is done
- (b) 201:
- (1) Draw a vertical line Ac = 5 cm
- @ raking podius = 6cm; Prow arcs on either side of Ac from A & C points



- 1) The New point of intersection of arcs is collect to be 13 and D
- 1 Foin ABCD
- (5) Thus the required thambu is formed.

(1) Here ABCO is a rhombus,



d, Here

OD=OB [diagonals bisedt

each other

OCEOC [Common side]

BC=CD [Side of show bus)

By Sisis congruency, ABOC = ADOC

other, their alternative angles will also be equal.

Let us consider on Rhombus

ABCO

Let us consider on Rhombus

ABCO

ABCO

DASO & APOD

B

OB=OD [Diagonals
biscut each other]

OA=OA [common side]

AB=AD [Sides of Yhombus]

AB=AD [Sides of Yhombus]

> CAROB = CDAD

> Ac is hiseding CA

Similarly,

every diagnol bisets the given angle

Given ABCD is Thombus

Let is be centre,

Given AB=10cm,

BD=16cm

BO = 1 BD (because diagonals bisent can other) => Bo = Pcm In Ne AOB ABZ AOZ+ OBZ [Hypotenuse theorem] 102 = A024 82 A0= (00-64 40 = 6 cm Ac = 240 (because diagonals breat each other) => \ .Ac = 12cm ABCD is a mombus airen Given Ac= Gim BO= BIM AD = the (because dragonals Bo = 1 BD bisent each other) 40= Bcm ; B0= 4cm From Die AOB AD + BO = AB (Hypotenus (AB= 532+42 = 19+16. = 525 .

AB = 5 cm

length of the quadrilateral = 500

(4)

Special types of quadrilaterals Ex 17.3

(1) Exercise - 17.3 1 AB=DC & AD=BC (i)True AD & DC dî, False ·(iii) True True (iV) [Need not be] Faise (Vⁱ) Folse True [AC = BO & AO = OC; DO = OB] (Vii) [they are not IT] (viii) False [They posses different lengths] Cixo Frise (×) True (Ki, Truc Folse [because all squares are paralle lo grams (xii) True ď, True

ciii, True

(iv) touse, (Diagonal = Jz x side)

(3)

- ci, angles are right angles
- cit, angles are right angles
- (it's all lides are equal
- (4) No, In rectangle, the length of diagonals are equal and they do bisent each other
- (5) Given Rectangle ABLD,

Here AD = BC

[Diagonals are of equal length in Restangle]

LBAC = LACD =90 [Right angles]

Ac = Ac = common sides

By S-A-s Congruency.

DAGE & DUAD

 $\overline{}$

(c) Let the Revangle be ABCD

Given AD: DC = 2:3

Let AD = 2x
DC = 3x

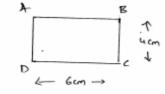
Perimeter = 2(AD+DC)
= 2[2x+3x]
= 10x

But, given that perimeter is 20cm

>> Lox = 20

\[
\textbf{\pi} = 2 \text{Cm}
\]

Sides of Rectangle are 4cm and 6cm.



G Let the Restangle be ABCD

Given length: Breakth = 5:4

Let length = 52

E breakth = 4x

perimeter is given by p = 2 (hongth + breadth) (4)

= 2 [[(4 + 44)]

· = 18x

But, given that perimeter is 90 cm

Sides of Restaugle are given by = Sa, ux, sa, ux

= 52 cm socw rzew rock

8

Given the Restangle be ABCD

Given AD = 5 cm

DC = 12cm

from De ADC,

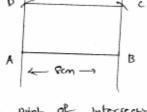
ADZ+ DC = AZ (Hypotenuse theorem)

Ac= 13 cm

longth of the diagonal = 13 cm

9 501:

- 1) Drow a Horizontal line AB = 800.
- 2) Draw vertical lines through



- radius of locar, from arc an cut through B. The point of intersection is named as c'.
- of low, from an arc 4, with radius line through A. The vertical named as 'b'. intersection is
- ABLD. Join
- the required Restangle ABCO is obtained thus

(10) 501 :-

- 1) Draw AB= 4.8 cm, a horizontal line
- (2) areas two vertical lines A and B. 4.8 cm -3
- (3) with radius of 4.8-cm from . Vertex A, cut a vertical line point of intersection is named

- (4) with radius of 4.9cm, from vertex B, cut a vertical line bassing through 'B'. The pant of intersection is named as 'c!
- (5) Foin ABCD.
- 6. Thus, the rectangle ABCO is formed.

(1)

- (i) Four sides of equal length:.

 * Square

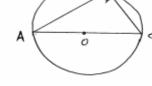
 * Rhombus
- cil, Four right angles

 * square

 * Rectangle.
- (i) A square is always named as quadrilateral
 - (ii) opposite sides are parallel and equal
 - (iii) All sides are equal and opposite sides
 are parallel
 - (iv) Opposite sides are equal and each angle is

(3)

- (i) parallelogram, rectangle, rhombus, square
- cil. Rhombus Square
- citi, Square, Rectangle.
- (4) let us draw a line AC (Hypotonuse
 - -> Now, draw a circle with Act as
 - \Rightarrow IP 'B' is the point such that it makes $q0^\circ$, then,



OB=OA=OC = rading.

Hence proved.

- (15) i, By whether all the angles are equal to
 - (ii) By measuring the length of the diagonals