## From Here to There



Come on children, let's play a game Climb aboard the chugging train! Blow your whistles and take your seats Onto shoulders, if you please!

Forward, backward, backward forward, But in a line, don't run outward!

Stay in line, and shut your eyes With open eyes, you'll nothing spy.

Chhuk chhuk chhuk, the train is on its way Stop Stop Stop, all the stations say

On roads of iron, we move to and fro, Here come the lights, and there they go. Across the meadows, over the hills, Past aging farmers, temples, mills. Past village wells and a lush green field With broken walls, and a potato field.



Chhuk chhuk chhuk, the train is on its way Smoky clouds, Fairs and crowds. Stop Stop Stop, all the stations say Village fairs, Riders on mares. Flocks of birds. Clustered huts. Chhuk chhuk chhuk, the train is on its way Bridges and paths, Dhobi ghats. Stop Stop Stop, all the stations say! Small tea-shops, Puddles and flocks.

(Extracts from the Hindi poem 'Railgadi' by HARENDRANATH CHATTOPADHYA)



How did you like the poem?

- \* Have you ever travelled in a train? When?
- \* Can a train move anywhere? Why?
- \* What is meant by 'roads of iron'?




\* What places did the train pass by? Make a list.

Which vehicles have you travelled in? Write their names in your notebook.



Come, let's meet some children and find out how they spent their vacations.





We went to Shimla during the vacations. The 🙀

moved on the zig-zag roads on high mountains. It was very scray when we looked down. We had to walk long distances in Shimla. My *dadi* would get tired very quickly. We would make her ride on the

tired, I enjoyed walking.

I feel like going to her, I quickly climb on my

My khala lives very close to our house. Whenever



and rush to her place. Ma and Chhotu

have to take a to go to *nani's* house.





I went to my *mamaji*'s village. From the railway station, there is no bus going to his village. So we went



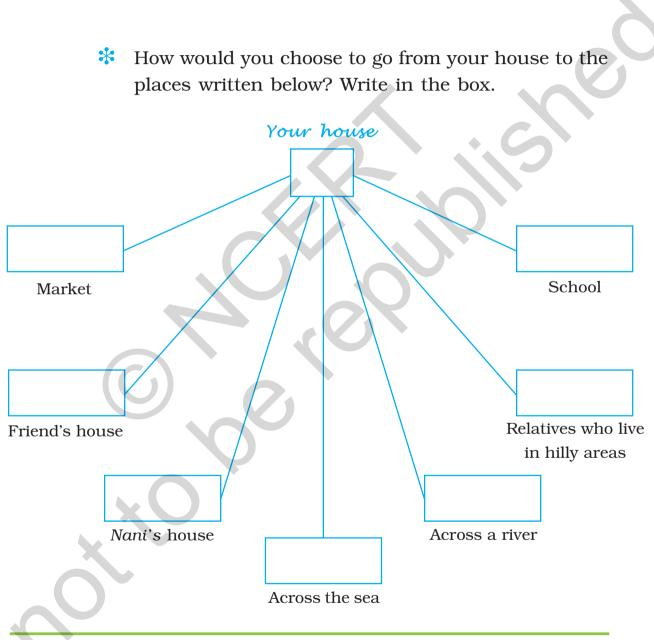
We crossed lush green

fields on the way to the village. I loved the sounds of the bells tied around the necks of the bulls.

Discussions need to be initiated on caring and compassion towards animals in the surroundings.








Children would have seen many vehicles in their real life or in films, books, etc. These experiences may help in a discussion.





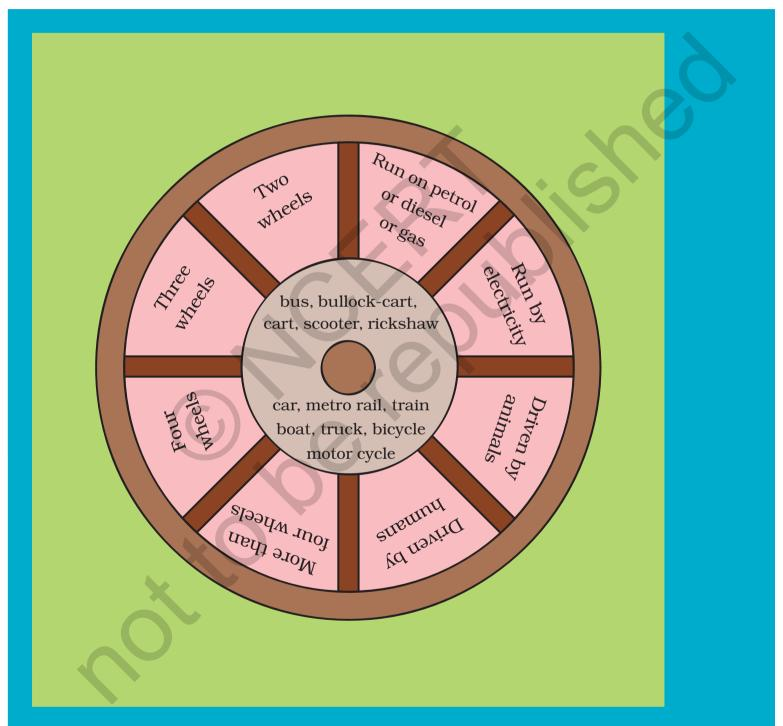
Write in front of each picture what the vehicle is used for. In the spaces provided, draw the pictures of some other vehicles. Write their names and what they are used for. Are all these vehicles used for our travel?







Names of some vehicles are given in the centre of a wheel. Join these on one side to the number of wheels each vehicle has and on the other, join them to what is used to run them.







Find out from your elders – How did people travel fifty years ago? Were the present means of travel available at that time also?



Can you imagine which vehicles people will use for travel twenty years from now? Ask your family members and friends and fill in the table. You can add more –

Whom you asked	Their answer
You	
Friend	
Chacha	
Teacher	




A discussion based on the information obtained from the elders will help the children to understand the changes that have come in vehicles over time. That is why in the book, children have been encouraged to ask their grandparents again and again so that they understand the changes that have taken place with time.





## Your own train

With the help of the pictures make a toy-train using empty matchboxes.





If anybody makes a 'chhuk-chhuk' sound you know at once that it is being made for a train.

From the sounds given below can you tell which vehicle it is? One example is given.

Chhuk–Chhuk Train	Peen-Peen	
Pon-Pon	Тир-Тир	
Gharr–Gharr	Tring–Tring	



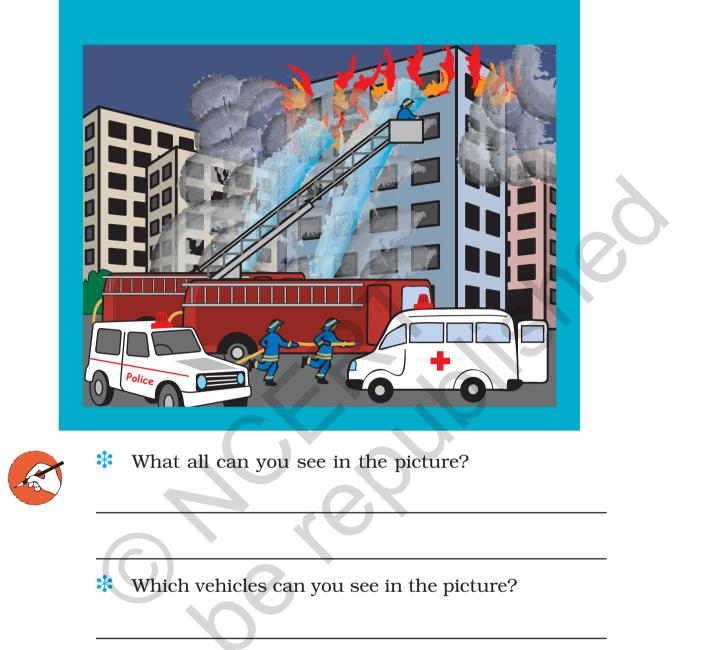
\* These are the sounds of single vehicles. How does it sound when many vehicles run together on the road making different noises? Isn't there a lot of noise?

- Where have you heard the maximum noise?
- Do you like so much noise? Why?



To make the toy train, tins can be used in place of matchboxes. For making wheels, bottle caps or buttons can be used.





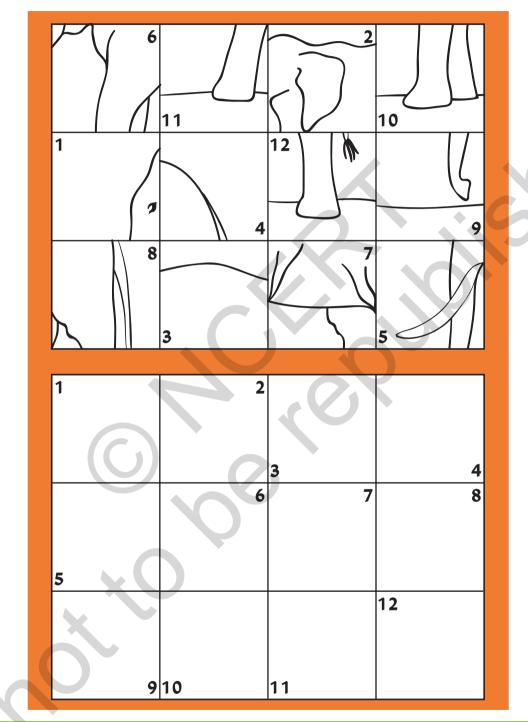
What are these vehicles usually used for?



With the help of the picture a discussion can be initiated on situations requiring emergency services.



Look at the boxes in the picture on the top. Draw them in the correct sequence in the bottom boxes and colour. What did you get? Write its name.





Provide opportunities to do such kind of activities in groups and individually.

